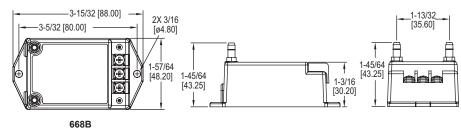


COMPACT DIFFERENTIAL PRESSURE TRANSMITTER

Ranges from 0.1 to 100 in w.c., Overpressure Protection to 15 psig, $\pm 0.8\%$ Accuracy

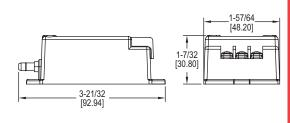






3-15/32 [88.00] 3-5/32 [80.00] 1-9/32 [32.60] 2X 3/16 [ø4.80]

668D



Our low cost **SERIES 668B/D** Compact Differential Pressure Transmitters are capable of sensing differential gage pressure with $\pm 0.8\%$ FS accuracy, and converts this pressure difference to a proportional high level analog output for both unidirectional and bi-directional pressure ranges. These transmitters can withstand up to 15 psig overpressure with no damage to the unit. The compact, lightweight design makes installation simple and easy. Units are protected against incorrect wiring, and include a protective terminal cover.

FEATURES/BENEFITS

- · Protection from 15 psi overpressure & incorrect wiring
- · High accuracy at low pressure ranges
- Two package selections allows easy device mounting to best fit application pressure connections

APPLICATIONS

MODEL OUAD

- · HVAC and VAV control
- · Clean rooms and isolation rooms
- Duct static pressure measurement

	SPE	CIF	ICAT	IONS
- 1	0		Α	1

Service: Air and non-conductive gases.

Accuracy: ±0.8% FS.

Temperature Limits: Operating: 0 to 170°F (-18 to 77°C); Storage: -40 to 185°F

(-40 to 85°C).

Pressure Limits: 15 psig (1.0 bar).

Thermal Effects: ±0.03% FS/°F (±0.054% FS/°C). Compensated Range: From 40 to 170°F (4.4 to 77°C).

Power Requirements: 12 to 32 VDC.

Output Signals: 4 to 20 mA (2-wire), 0 to 10 VDC (3-wire), or 0 to 5 VDC (3-wire).

Zero Adjustment: Accessible under the small terminal cover.

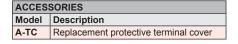
Electrical Connection: Terminal strip.

Process Connection: 3/16" OD barbed brass for 1/8" ID push-on tubing.

Enclosure: Stainless steel and PC+ABS alloy, UL 94 V-0 rated.

Weight: 4.0 oz (113 g).

MODEL CHART							
Example	668	В	-08	-1	668B-08-1		
Series	668				Compact differential pressure transmitter		
Connection		В			Front		
		D			Bottom		
Unidirectional			01		0 to 0.1 in w.c.		
Pressure			21		0 to 0.2 in w.c.		
Ranges			02		0 to 0.25 in w.c.		
			22		0 to 0.4 in w.c.		
			03		0 to 0.5 in w.c.		
			04		0 to 1 in w.c.		
			05		0 to 2.5 in w.c.		
			06		0 to 5 in w.c.		
			07		0 to 10 in w.c.		
			08		0 to 25 in w.c.		
			09		0 to 50 in w.c.		
			10		0 to 100 in w.c.		
			12		0 to ±0.1 in w.c.		
			13		0 to ±0.25 in w.c.		
			14		0 to ±0.5 in w.c.		
			15		0 to ±1 in w.c.		
			16		0 to ±2.5 in w.c.		
			17		0 to ±5 in w.c.		
			18		0 to ±10 in w.c.		
			19		0 to ±25 in w.c.		
Output				1	4 to 20 mA		
				2	0 to 10 VDC		
				3	0 to 5 VDC		





OPTIONS
Use order code: Description
NISTCAL-PT1 NIST traceable calibration certificate

USA: California Proposition 65

△WARNING: Cancer and Reproductive Harm - www.P65Warnings.ca.gov